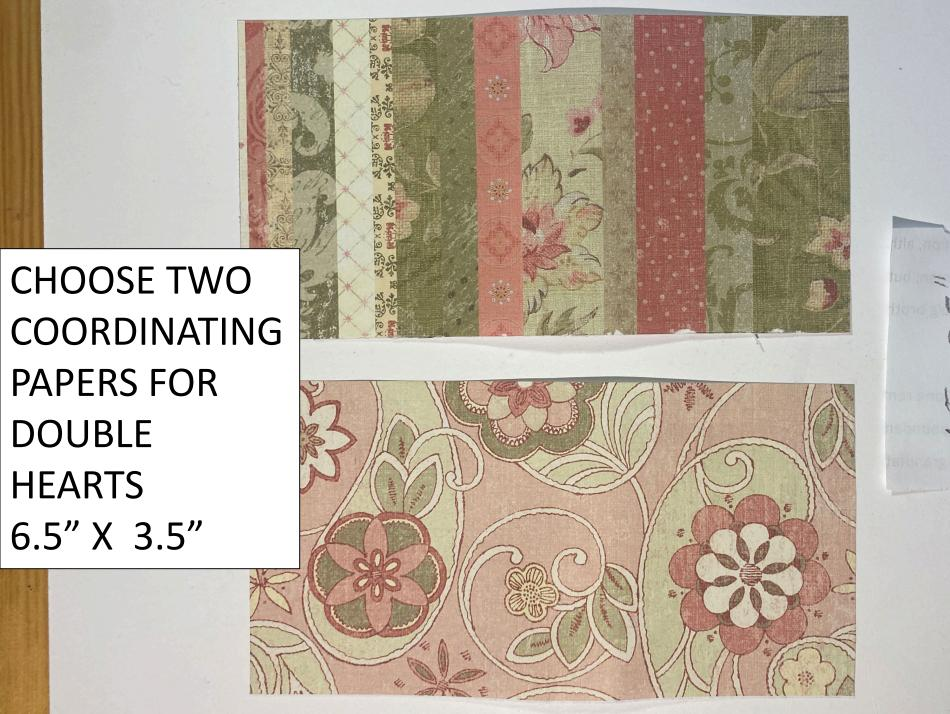
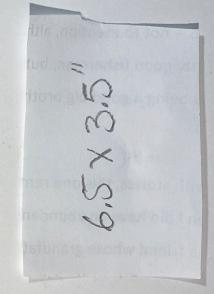




Starter Card Folded Heart






IN ADDITION TO TWO DOUBLE HEARTS YOU NEED:

- Background card
- Decorative paper
- Waterproof marker
- Washi tape
- Glue



FOLD BOTH PAPERS
IN HALF AND CUT
OUT A HEART —
LEAVING SMALL
UNCUT SECTION ON
THE FOLD



YOU NOW HAVE TWO DOUBLE HEARTS



TURN ONE OVER AND DECORATE THE INSIDE EDGE (PRINTED SIDE WILL BE THE FRONT)


TRIM THE
SECOND HEART
SO IT SITS INSIDE
THE DECORATED
EDGE AND
ATTACH



ADD THE
DETAILS YOU
WANT INSIDE
MESSAGE;
DATES, ETC.



ADD A FEW LAYERS OF **PATTERNED** PAPER, SHAPES TO THE **BACKGROUND** CARD - NOTE **HOW THEY WILL** SIT UNDER THE **HEARTS**



FINISHING TOUCHES COULD BE:

- WASHI TAPE TAG
- DOODLES





